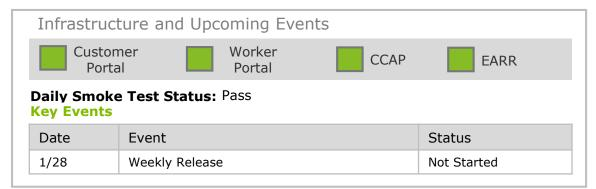
Production Daily Health Report

Monday January 30th, 2017 (10:00 AM EDT)



— Notices	Notice		Status	Transferred	QC Passed	QC Pending	Held
DHS1605 Notice	-Benefit	Decision	Passed	Pending	0	1161	0
*Reviewing r	otices before	releasing					

Batches -

Executed	Failed		Passed	Held / Not Scheduled*
76	0		76	243
Batch Name	Status		In	npact
Benefit Issuance	Passed			
Mass Update	Passed			
Self Service Portal	Passed			
Reports	Passed			
Support Functions	Passed			
Notices	Passed			
EDM	Passed			

Interfaces

Transfer Status	QC Status	Impact
Passed	Passed	
Passed	Passed	
Passed	Passed	
N/A	N/A	
Passed	Passed	
Passed	Passed	
	Status Passed Passed Passed N/A N/A N/A N/A Passed	Status Status Passed Passed Passed Passed Passed Passed N/A Passed Passed

^{*}This includes jobs that are monthly that have not hit their execution date as well as jobs that have known issues.

RIBridges Top Issues Impacting Cases

Monday January 30th, 2017 (10:00 AM EDT)

Current Week		Previous Week
0	P1 Incidents	0
0	P2 incidents	0
1107	P3 incidents	1267
55	P4 incidents	61

P1 and P2 Issue Summary

System Application Statistics

Below provides the applications that have been submitted into the system from September 12th to January 29th

Start of the Day

586Scanned/Indexed

. 19,910

Processed*

43,573

Completed**

64,069

Total***

Daily Net Change

1

Scanned/Indexed

336

Processed

792

Completed

1,129

Total

End of the Day

587

Scanned/Indexed

20,246

Processed

44,365

Completed

65,198

Total

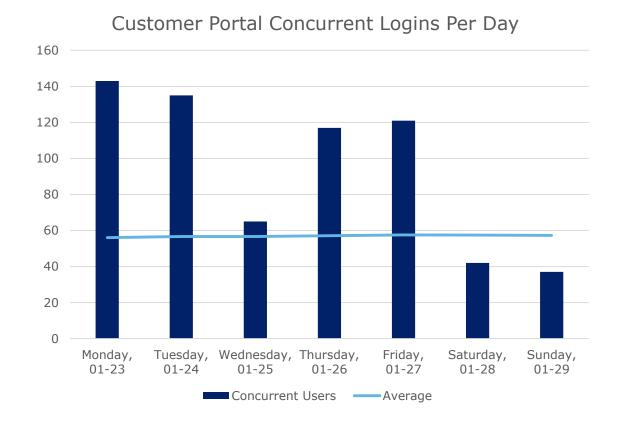
^{*} Processed applications have gone through the application registration process, but eligibility has not been run.

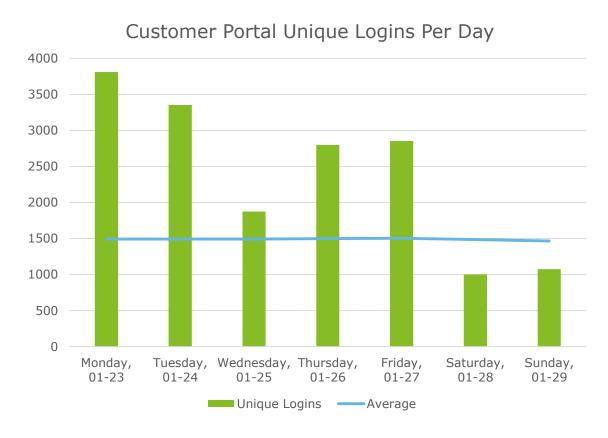
^{**} Completed applications have been processed and have had eligibility run.

^{***} Total is the total number of applications present in the system

RIBridges Technical Metrics – Customer Portal

Monday January 30th, 2017 (10:00 AM EDT)

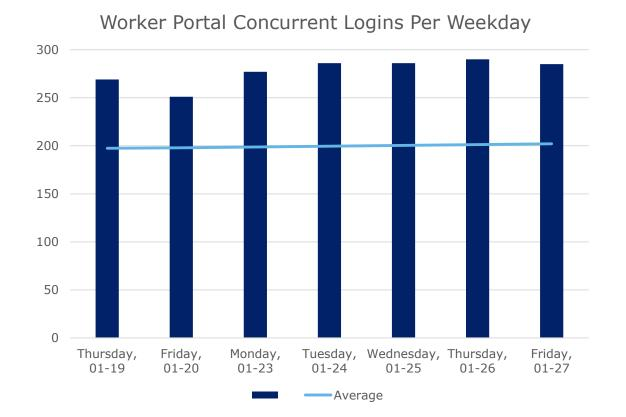


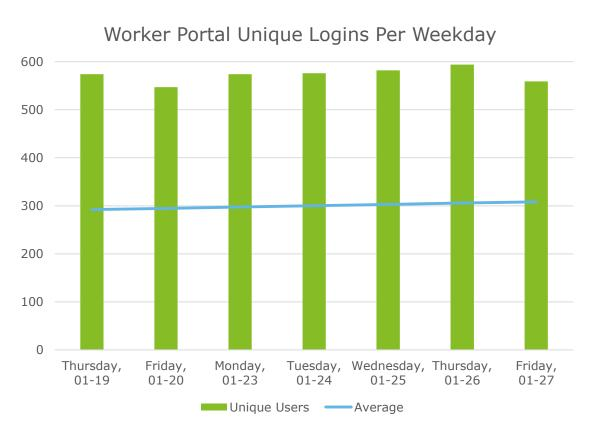


^{*}Concurrent is over five minutes

RIBridges Technical Metrics – Worker Portal

Monday January 30th, 2017 (10:00 AM EDT)





^{*} Concurrent is over five minutes

^{**} Exact number of concurrent logins with no exclusions

^{*} Excludes Deloitte and contractor logins prior to 11/30.

^{**} Deloitte and contractor logins included 11/30 and on

RIBridges Technical Metrics – P2 Incident Report

Monday January 30th, 2017 (10:00 AM EDT)

P2 Cumulative Incidents Open by Day



RIBridges Technical Metrics – Agency Priority 3 Incidents (P3 Blockers)

Monday January 30th, 2017 (10:00 AM EDT)

Total Priority 3 Blocker* Incidents Open by Day

